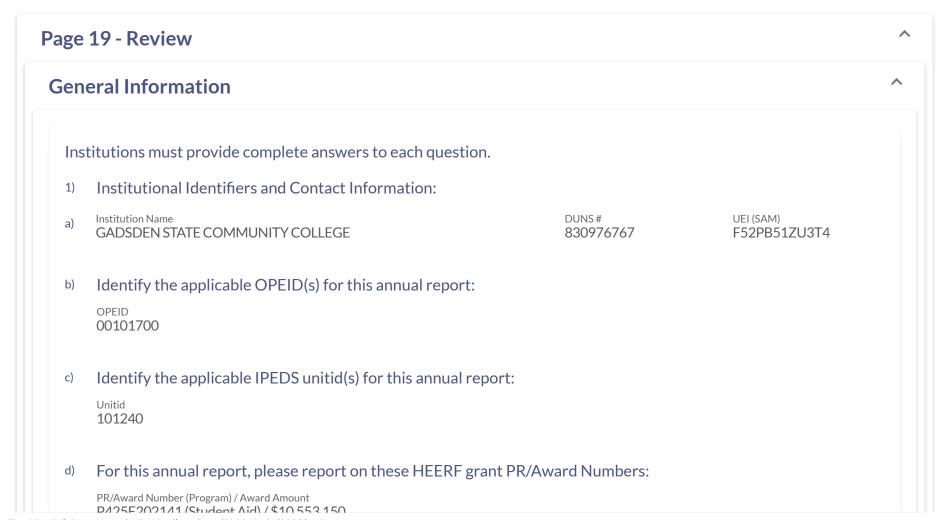


ESF / ESF Reporting / HEER - 830976767 - Year Three - Page 19 - Review

HEER

Recipient Reporting Data Collection - Year Three

Last Modified: pjohnson@gadsdenstate.edu - 3/22/2023, 9:57:03 AM



PR/Award Youhideh (Program) / Alward Yamount 3,120 P425F201402 (Institutional Portion) / \$13,994,595

PR/Award Number (Program) / Award Amount P425J200122 (Historically Black Colleges and Universities) / \$13,837,420

2) Did you expend all of your HEERF I, II, & III funds available prior to the end of the reporting period, making this your final annual report?



If your institution did not expend all available HEERF grant funds by the end of the reporting period, and will not have any HEERF expenditures to report after the current reporting period, please respond "YES" indicating that this will be your final annual report.

Websites

^

- 3) Reporting on institution websites:
- a) HEERF quarterly reporting webpage URL:

Quarterly Reporting URL https://www.gadsdenstate.edu/about-us/coronavirus.cms

b) Student and Institutional Portion Reporting: Provide all active website URLs posted by your campus, or by the institution on behalf of your campus(es), as required by the public posting requirement from the May 13, 2021 notice in the Federal Register² for the student and institutional portion including any active URLs that provide archived information.³

Student and Institutional Portion URL
https://www.gadsdenstate.edu/about-us/coronavirus.cms

²See https://www.federalregister.gov/d/2021-10196

³Include active landing/portal page(s) for quarterly reporting webpage(s). In addition, report any active quarterly reporting webpage(s) not referenced or linked from landing or portal pages including those that were published prior to quarterly reporting guidance

(https://www2.ed.gov/about/offices/list/ope/heerfquarterlyreport2022.pdf)

How Aid Helped



a) HEERF enabled my institution to continue offering planned programs (i.e., programs of study listed in our course catalog) that were at risk of discontinuation due to pandemic-related factors



b) HEERF enabled my institution to keep student net prices similar to pre-pandemic levels



Net price refers to costs covered by students and their families and is calculated by adding tuition, fees, books, supplies, and living costs and subtracting grant and/or scholarship aid (e.g., Pell grants, school-based grants, merit scholarships)

c) HEERF enabled my institution to keep students enrolled by providing them with electronic devices and Internet access



d) HEERF enabled my institution to keep students enrolled who were at risk of dropping out due to pandemicrelated factors by providing direct financial support to students



e) HEERF enabled my institution to keep faculty, staff, employees, and contractors at full salary levels who were at risk of unemployment due to pandemic-related factors



Aid Determination

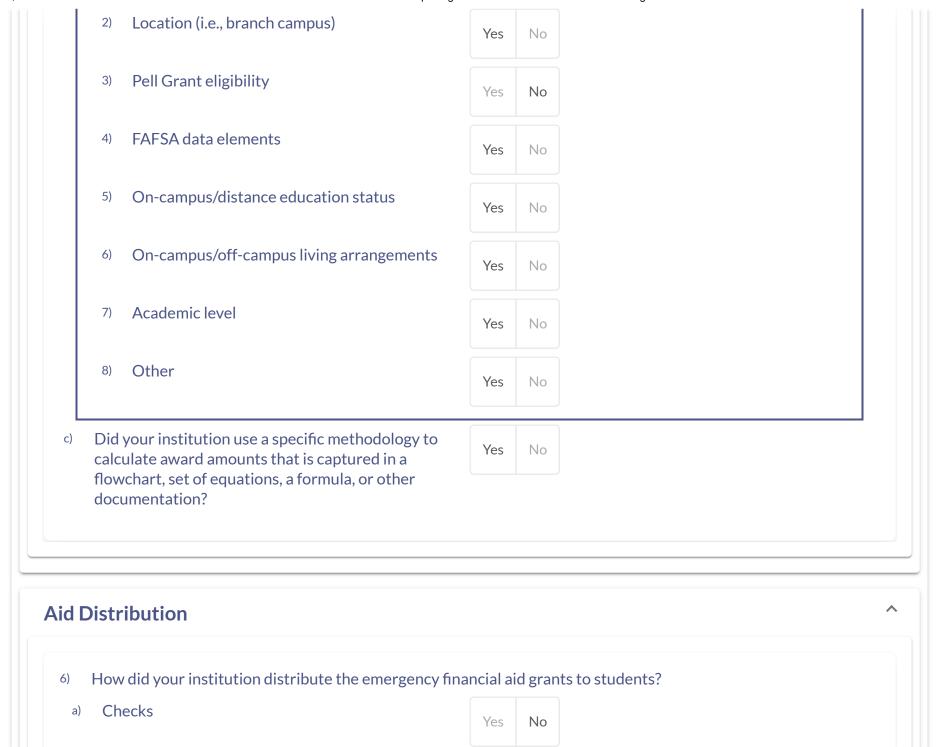
- How did your institution determine which students received emergency financial aid grants to students and how much each student would receive? Please indicate if any of the following strategies were used at least once during the reporting period
- a) Did you ask students to apply for funds?

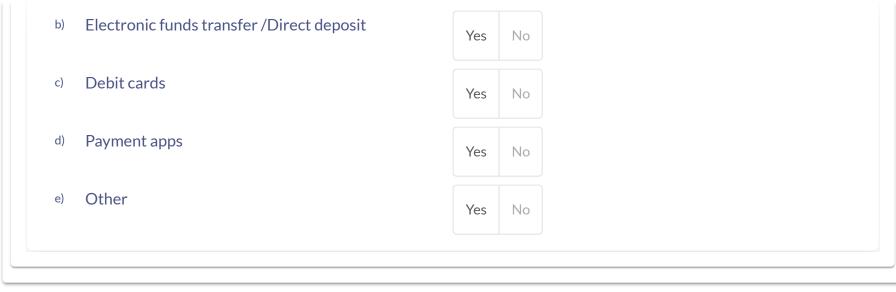
Did you use any institutional administrative data (pre-existing data that did not come from a HEERFspecific application form) in determining the amount of funds awarded to students?

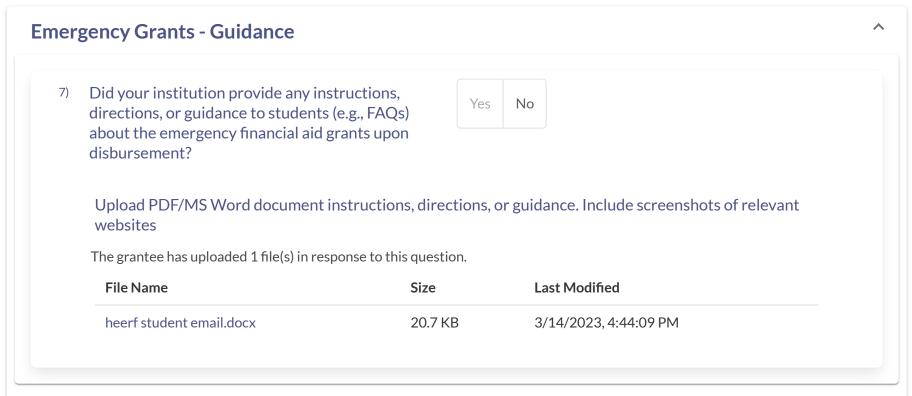


- i) Which of these student factors did you prioritize in the grant determination process?
 - 1) Enrollment intensity (i.e., full-time/part-time status, number of credits the student is taking, etc.)









Emorgancy Crante - Counte Student and Institution Funds

What percentage of students received emergency grants and how much did students receive in emergency grants by fund type and student type?

Note: Institutions must provide complete answers to each question.

a) Complete the following table:

When IPEDS definitions apply (categories labeled with "(IPEDS categories)" in the form), use the same category for each student that is used to report to IPEDS. For the second and third annual HEERF reports (reporting on calendar years 2021 and 2022 in early 2022 and early 2023 respectively), if a student is not reported to IPEDS, for example because they are not enrolled for credit in courses that could lead to an award, then report that student under "Students not categorized in IPEDS." In the fourth, and fifth annual HEERF reports "Students not categorized in IPEDS" will no longer be an option in the form and institutions will need to track all of their students (regardless of if they would be included in IPEDS enrollment counts) and categorize them using the IPEDS classification methodology

Emergency Financial Aid Grants Awarded to Students: Report only disbursements related to Emergency Financial Aid Grants including using those grants to satisfy outstanding accounts. Any disbursements unrelated to Emergency Financial Aid Grants should not be included in the reported expenditures

	Undergraduate ₆ full-time ₈ Pell grant recipients ₉	Undergraduate ₆ full-time ₈ Non- Pell grant recipients ₁₀	Undergraduate ₆ part-time Pell grant recipients	Undergraduate ₆ part-time Non- Pell grant recipients	Graduate full-time recipients	Graduate part-time recipients	Other ₇	То
Number of Students How many students were enrolled? (unduplicated count for the reporting period)	Number	Number	Number	Number	Number	Number	Number	Tota
	1,905	934	1,240	2,381	O	O	O	6,4
Number of HEERF	Number	Number	Number	Number	Number	Number	Number	Tota
Student	1,126	529	779	576	0	0	O	3,0

	Undergraduate ₆ full-time ₈ Pell grant recipients ₉	Undergraduate ₆ full-time ₈ Non- Pell grant recipients ₁₀	Undergraduate ₆ part-time Pell grant recipients	Undergraduate ₆ part-time Non- Pell grant recipients	Graduate full-time recipients	Graduate part-time recipients	Other ₇	То
Recipients - Emergency Grants to Students (unduplicated) How many students received HEERF emergency financial aid grants? (unduplicated across all HEERF sections)								
HEERF (a)(1) Student Aid Portion Amount Disbursed What was the amount disbursed directly to students as Emergency Financial Aid Grants?	Amount \$ 1,229,280.00	Amount \$ 317,400.00	Amount \$ 823,008.00	Amount \$ 341,400.00	Amount \$ 0.00	Amount \$ 0.00	Amount \$ 0.00	Tota \$2,

	Undergraduate ₆ full-time ₈ Pell grant recipients ₉	Undergraduate ₆ full-time ₈ Non- Pell grant recipients ₁₀	Undergraduate ₆ part-time Pell grant recipients	Undergraduate ₆ part-time Non- Pell grant recipients	Graduate full-time recipients	Graduate part-time recipients	Other ₇	То
HEERF (a)(1) Student Aid Portion Amount Disbursed What was the amount of Emergency Financial Aid Grants applied to satisfy student's outstanding account balance upon receiving affirmative written consent from students to do so? If funds were not used for this purpose, report \$0. Include only amounts that benefited		Amount \$ 0.00	Amount \$ 0.00	Amount \$ 0.00	Amount \$ 0.00	Amount \$ 0.00	Amount \$0.00	Totas \$0.

	Undergraduate ₆ full-time ₈ Pell grant recipients ₉	Undergraduate ₆ full-time ₈ Non- Pell grant recipients ₁₀	Undergraduate ₆ part-time Pell grant recipients	Undergraduate ₆ part-time Non- Pell grant recipients	Graduate full-time recipients	Graduate part-time recipients	Other ₇	То
students who directly received Emergency Financial Aid Grants.								
HEERF (a)(1) Institutional Portion Amount Disbursed What was the amount disbursed directly to students as Emergency Financial Aid Grants?	Amount \$ 941.00	Amount \$0.00	Amount \$ 0.00	Amount \$0.00	Amount \$ 0.00	Amount \$ 0.00	Amount \$ 0.00	Tota \$9 2
HEERF (a)(1) Institutional Portion Amount Disbursed What was the amount of Emergency Financial Aid Grants applied to	Amount \$ 0.00	Amount \$ 0.00	Amount \$ 0.00	Amount \$ 0.00	Amount \$ 0.00	Amount \$ 0.00	Amount \$ 0.00	Tota \$0.0

	Undergraduate ₆ full-time ₈ Pell grant recipients ₉	Undergraduate ₆ full-time ₈ Non- Pell grant recipients ₁₀	Undergraduate ₆ part-time Pell grant recipients	Undergraduate ₆ part-time Non- Pell grant recipients	Graduate full-time recipients	Graduate part-time recipients	Other ₇	То
satisfy								
student's								
outstanding								
account								
balances								
upon								
receiving								
affirmative								
written								
consent from								
students to								
do so? If								
funds were								
not used for								
this purpose,								
report \$0.								
Include only								
amounts that								
benefited								
students who								
directly								
received								
Emergency								
Financial Aid								
Grants.								
If funds were used								
to discharge account balances								
as lost revenue								
5.5 1036 10 101100								

	Undergraduate ₆ full-time ₈ Pell grant recipients ₉	Undergraduate ₆ full-time ₈ Non- Pell grant recipients ₁₀	Undergraduate ₆ part-time Pell grant recipients	Undergraduate ₆ part-time Non- Pell grant recipients	Graduate full-time recipients	Graduate part-time recipients	Other ₇	То
using institutional funds without affirmative written consent, do not report here, report in 9b as unpaid student accounts receivable or other student account debts.								

⁶For students in both undergraduate and graduate categories, classify as a graduate student.

Emergency Grants - (a)(2), (a)(3), and (a)(4) Funds

What percentage of students received emergency grants and how much did students receive in emergency grants by fund type and student type?

Note: Institutions must provide complete answers to each question.

a) Complete the following table:

When IPEDS definitions apply (categories labeled with "(IPEDS categories)" in the form), use the same category for each student that is used to report to IPEDS. For the second and third annual HEERF reports (reporting on calendar years 2021 and 2022 in early 2022 and early 2023 respectively), if a student is

⁷Students that are not considered undergraduate or graduate students, for example, non-credit students.

⁸For students who had multiple enrollment intensities, classify as full-time.

⁹Designate the student as a Pell grant recipient if the student was a Pell grant recipient at any time within the applicable reporting period.

¹⁰Includes non-FAFSA filers.

not reported to IPEDS, for example because they are not enrolled for credit in courses that could lead to an award, then report that student under "Students not categorized in IPEDS." In the fourth, and fifth annual HEERF reports "Students not categorized in IPEDS" will no longer be an option in the form and institutions will need to track all of their students (regardless of if they would be included in IPEDS enrollment counts) and categorize them using the IPEDS classification methodology

Emergency Financial Aid Grants Awarded to Students: Report only disbursements related to Emergency Financial Aid Grants including using those grants to satisfy outstanding accounts. Any disbursements unrelated to Emergency Financial Aid Grants should not be included in the reported expenditures

	Undergraduate ₆ full-time ₈ Pell grant recipients ₉	Undergraduate ₆ full-time ₈ Non- Pell grant recipients ₁₀	Undergraduate ₆ part-time Pell grant recipients	Undergraduate ₆ part-time Non- Pell grant recipients	Graduate full-time recipients	Graduate part-time recipients	Other ₇	Total
HEERF (a)(2) Amount Disbursed (HBCUs, TCCUs, MSIs, and SIP) What was the amount disbursed directly to students as Emergency Financial Aid Grants? If funds were not used for this purpose, report \$0.	Amount	Amount	Amount	Amount	Amount	Amount	Amount	Total
	\$ 77,089.64	\$ 32,987.45	\$ 60,412.18	\$ 37,511.73	\$ 0.00	\$ 0.00	\$0.00	\$208,1
HEERF (a)(2)	Amount	Amount	Amount	Amount	Amount	Amount	Amount	Total
Amount	\$ 3,834.75	\$ 0.00	\$ 4,360.85	\$ 0.00	\$ 0.00	\$ 0.00	\$0.00	\$8,19

	Undergraduate ₆ full-time ₈ Pell grant recipients ₉	Undergraduate ₆ full-time ₈ Non- Pell grant recipients ₁₀	Undergraduate ₆ part-time Pell grant recipients	Undergraduate ₆ part-time Non- Pell grant recipients	Graduate full-time recipients	Graduate part-time recipients	Other ₇	Total
Disbursed (HBCUs, TCCUs, MSIs, and SIP) What was the amount of Emergency Financial Aid Grants applied to satisfy student's outstanding account balances upon receiving affirmative written consent from students to do so? If funds were not used for this purpose,								
report \$0.								

	Undergraduate ₆ full-time ₈ Pell grant recipients ₉	Undergraduate ₆ full-time ₈ Non- Pell grant recipients ₁₀	Undergraduate ₆ part-time Pell grant recipients	Undergraduate ₆ part-time Non- Pell grant recipients	Graduate full-time recipients	Graduate part-time recipients	Other ₇	Total
Include								
only								
amounts								
that								
benefited								
students								
who								
directly								
received								
Emergency								
Financial								
Aid Grants.								
If funds were								
used to								
discharge								
account								
balances as lost								
revenue using institutional								
funds without								
affirmative								
written consent,								
do not report								
here, report in 9b								
as unpaid								
student accounts								
receivable or								
other student								
account debts.								

Emergency Grants - Min/Max, Calculated Totals, and Averages

What percentage of students received emergency grants and how much did students receive in emergency grants by fund type and student type?

Note: Institutions must provide complete answers to each question.

a) Complete the following table:

When IPEDS definitions apply (categories labeled with "(IPEDS categories)" in the form), use the same category for each student that is used to report to IPEDS. For the second and third annual HEERF reports (reporting on calendar years 2021 and 2022 in early 2022 and early 2023 respectively), if a student is not reported to IPEDS, for example because they are not enrolled for credit in courses that could lead to an award, then report that student under "Students not categorized in IPEDS." In the third, fourth, and fifth annual HEERF reports "Students not categorized in IPEDS" will no longer be an option in the form and institutions will need to track all of their students (regardless of if they would be included in IPEDS enrollment counts) and categorize them using the IPEDS classification methodology

Emergency Financial Aid Grants Awarded to Students: Report only disbursements related to Emergency Financial Aid Grants including using those grants to satisfy outstanding accounts. Any disbursements unrelated to Emergency Financial Aid Grants should not be included in the reported expenditures

		Undergraduate ₆ full-time ₈ Pell grant recipients ₉	Undergraduate ₆ full-time ₈ Non- Pell grant recipients ₁₀	Undergraduate ₆ part-time Pell grant recipients	Undergraduate ₆ part-time Non- Pell grant recipients	Graduate full-time recipients	Graduate part-time recipients	Other ₇	Total	
--	--	--	--	---	---	-------------------------------------	-------------------------------------	--------------------	-------	--

 \wedge

⁶For students in both undergraduate and graduate categories, classify as a graduate student.

⁷Students that are not considered undergraduate or graduate students, for example, non-credit students.

⁸For students who had multiple enrollment intensities, classify as full-time.

⁹Designate the student as a Pell grant recipient if the student was a Pell grant recipient at any time within the applicable reporting period.

¹⁰Includes non-FAFSA filers.

¹³Do NOT include funds from the Institutional Resilience and Expanded Postsecondary Opportunity (IREPO) funds as part of this annual performance report.

	Undergraduate ₆ full-time ₈ Pell grant recipients ₉	Undergraduate ₆ full-time ₈ Non- Pell grant recipients ₁₀	Undergraduate ₆ part-time Pell grant recipients	Undergraduate ₆ part-time Non- Pell grant recipients	Graduate full-time recipients	Graduate part-time recipients	Other ₇	Total
Minimum and maximum award Minimum (non-zero amount) combined (combined across HEERF funds) amount awarded to any one student who received any HEERF funds.		Amount \$ 250.41	Amount \$ 600.00	Amount \$ 600.00	Amount \$ 0.00	Amount \$ 0.00	Amount \$ 0.00	Overall \$250.4
Minimum and maximum award Maximum combined (combined across HEERF funds)	Amount \$ 5,158.05	Amount \$ 1,099.97	Amount \$ 4,360.85	Amount \$ 600.00	Amount \$ 0.00	Amount \$ 0.00	Amount \$ 0.00	Overall \$5,158.

	Undergraduate ₆ full-time ₈ Pell grant recipients ₉	Undergraduate ₆ full-time ₈ Non- Pell grant recipients ₁₀	Undergraduate ₆ part-time Pell grant recipients	Undergraduate ₆ part-time Non- Pell grant recipients	Graduate full-time recipients	Graduate part-time recipients	Other ₇	Total
amount awarded to any one student who received any HEERF funds.								
HEERF Amount of Grants Disbursed What was the amount of grants disbursed to students through all HEERF funds?	Amount \$1,311,145.39	Amount \$350,387.45	Amount \$887,781.03	Amount \$378,911.73	Amount \$0.00	Amount \$0.00	Amount \$0.00	Total \$2,928,
Average HEERF Amount Awarded Among students who	Amount \$1,164.43	Amount \$662.36	Amount \$1,139.64	Amount \$657.83	A	A	A	Total \$972.8

	Undergraduate ₆ full-time ₈ Pell grant recipients ₉	Undergraduate ₆ full-time ₈ Non- Pell grant recipients ₁₀	Undergraduate ₆ part-time Pell grant recipients	Undergraduate ₆ part-time Non- Pell grant recipients	Graduate full-time recipients	Graduate part-time recipients	Other ₇	Total
received HEERF emergency financial aid grants, what was the average award amount per student?								

⁶For students in both undergraduate and graduate categories, classify as a graduate student.

Emergency Grants - Title IV

^

8) What percentage of students received emergency grants and how much did students receive in emergency grants by fund type and student type?

Note: Institutions must provide complete answers to each question.

⁷Students that are not considered undergraduate or graduate students, for example, non-credit students.

⁸For students who had multiple enrollment intensities, classify as full-time.

⁹Designate the student as a Pell grant recipient if the student was a Pell grant recipient at any time within the applicable reporting period.

¹⁰Includes non-FAFSA filers.

b) Among the students enrolled in your institution, how many were NOT Title IV eligible throughout their enrollment during the reporting period?

Enrolled Students Not Eligible 3.315

Based on the Department's Final Regulations issued on May 14, 2021 (86 FR 26608, available at https://www.federalregister.gov/d/2021-10190), students are not required to be eligible for Title IV student financial aid in order to receive HEERF emergency financial aid grants. Title IV eligibility for this question is based on the number of students for whom the institution has received an Institutional Student Information Record (ISIR) plus the number of students who completed any alternative form developed by the institution. In reporting these data, students should be classified as Title IV eligible if they were determined to be Title IV eligible at any point during the reporting period.

- i) The percentage of students enrolled in your institution who were NOT Title IV eligible throughout their enrollment during the reporting period is

 Percentage of Enrolled Students Not Eligible
 51.32%
- c) Among students who received emergency financial aid grants, how many were NOT Title IV eligible throughout their enrollment during the reporting period?

 Students Not Eligible Who Received Grants
 1.105
 - i) The percentage of students who received emergency financial aid grants who were not Title IV eligible throughout their enrollment during the reporting period is

 Percentage of Students Not Eligible Who Received Grants
 36.71%

Emergency Grants - Race/Ethnicity

8) What percentage of students received emergency grants and how much did students receive in emergency grants by fund type and student type?

Note: Institutions must provide complete answers to each question.

d) What number of students were enrolled, what number received emergency grants, and how much grant aid did the students receive by IPEDS race/ethnicity categories?

Race/Ethnicity (IPEDS categories)	Enrolled student count (unduplicated)	Number of students who received at least one Emergency Financial Aid Grant (unduplicated)	What was the total amount of Emergency Financial Aid Grants disbursed to students through all HEERF funds?	Average HEERF Amount Awarded
American Indian or Alaska	Count	Number	Amount	Amount
Native	19	5	\$ 6,232.00	\$1,246.40
Asian	Count	Number	Amount	Amount
	60	19	\$ 17,406.84	\$916.15
Black or African American	Count	Number	Amount	Amount
	1,190	596	\$614,199.19	\$1,030.54
Hispanic/Latino	Count	Number	Amount	Amount
	410	192	\$ 196,410.35	\$1,022.97
Native Hawaiian or Other	Count	Number	Amount	Amount
Pacific Islander	7	5	\$ 3,544.00	\$708.80
White	Count	Number	Amount	Amount
	4,452	2,043	\$ 1,955,474.02	\$957.16
Two or more races				

7 (14)	201 201 Reporting Treat Good Total Tilled Tage To Treview			
	Count	Number	Amount	Amount
	231	91	\$ 92,633.23	\$1,017.95
Race/ethnicity unknown	Count	Number	Amount	Amount
	17	15	\$ 14,496.05	\$966.40
Nonresident alien	Count	Number	Amount	Amount
	74	44	\$ 30,063.84	\$683.27
Students not categorized in IPEDS	Count O	Number O	Amount \$ 0.00	Amount

Emergency Grants - Gender and Age

What percentage of students received emergency grants and how much did students receive in emergency grants by fund type and student type?

 $\textbf{Note:} \ Institutions \ must \ provide \ complete \ answers \ to \ each \ question.$

e) What number of students were enrolled, what number received emergency grants, and how much grant aid did the students receive by IPEDS gender categories?

Gender/Age (IPEDS categories)	Enrolled student count (unduplicated)	Number of students who received at least one Emergency Financial Aid Grant (unduplicated)	What was the total amount of grants disbursed to students through all HEERF funds?	Average HEERF Amount Awarded	
Men					

Women	Count	Number	Amount	Amount
	2,578	1,112	\$ 997,773.02	\$897.28
	Count	Number	Amount	Amount
	3,882	1,898	\$ 1,933,518.50	\$1,018.71
Students not categorized in IPEDS	Count O	Number O	Amount \$ 0.00	Amount

f) What number of students were enrolled, what number received emergency grants and how much grant aid did the students receive by IPEDS age categories?

Institutions should follow IPEDS Fall enrollment guidelines (https://nces.ed.gov/ipeds/use-the-data/survey-components/8/fall-enrollment) for when to capture a student's age. For example, institutions operating on a traditional academic year calendar (semester, trimester, quarter, or 4-1-4) report Fall enrollment as of the institution's official fall reporting date or October 15. Institutions operating on a calendar that differs by program or that enrolls students on a continuous basis (referred to as program reporters) report Fall enrollment as students enrolled any time during the period August 1 and October 31.

Ages 25 and older	Count 2,193	Number 1,399	Amount \$ 1,401,128.46	Amount \$1,001.52
Ages 24 and younger	Count 4,267	Number 1,606	Amount \$ 1,530,127.44	Amount \$952.76
Age not available in administrative records (e.g., IPEDS, FAFSA, etc.)	Count 0	Number O	Amount \$ 0.00	Amount

Institutional Expenditures

9) Institutional expenditures

Providing additional Emerger	ncy Financial Aid Grants to students.	
Amount in (a)(1) institutional dollars \$941.00	Amount in (a)(2) dollars, if applicable \$208,001.00	Amount in (a)(3) dollars, if applicable \$0.00
Explanatory Notes		
Using Emergency Financial Aidebt forgiveness, room, board		ng account balances for costs such as
Amount in (a)(1) institutional dollars \$0.00	Amount in (a)(2) dollars, if applicable \$8,195.60	Amount in (a)(3) dollars, if applicable \$0.00
Explanatory Notes		
Indirect cost recovery/facilitie	es and administrative costs charged	on the grants.
Amount in (a)(1) institutional dollars \$ 28,400.00	Amount in (a)(2) dollars, if applicable $\$0.00$	Amount in (a)(3) dollars, if applicable $\$0.00$
Explanatory Notes		

ESF - ESF Reporting - HEER - 830976767 - Year Three - Page 19 - Review

Amount in (a)(1) institutional dollars Amount in (a)(2) dollars, if applicable Amount in (a)(3) dollars, if applicable \$0.00 \$0.00 \$0.00 **Explanatory Notes** Providing or subsidizing the costs of high-speed internet to students or faculty to transition to an online environment. Amount in (a)(1) institutional dollars Amount in (a)(2) dollars, if applicable Amount in (a)(3) dollars, if applicable \$31,564.00 \$ 341,589.69 \$0.00 **Explanatory Notes** Subsidizing off-campus housing costs due to dormitory closures or decisions to limit housing to one student per room; subsidizing housing costs to reduce housing density; paying for hotels or other offcampus housing for students who need to be isolated; paying travel expenses for students who need to leave campus early due to coronavirus infections or campus interruptions. Amount in (a)(1) institutional dollars Amount in (a)(2) dollars, if applicable Amount in (a)(3) dollars, if applicable \$0.00 \$0.00 \$0.00 **Explanatory Notes** Subsidizing food service to reduce density in eating facilities, to provide pre-packaged meals, or to add hours to food service operations to accommodate social distancing. Amount in (a)(1) institutional dollars Amount in (a)(2) dollars, if applicable Amount in (a)(3) dollars, if applicable \$0.00 \$0.00 \$0.00

Explanatory Notes

Costs related to operating additional class sections to enable social distancing, such as those for hiring more instructors and increasing campus hours of operations.

Amount in (a)(1) institutional dollars

Amount in (a)(2) dollars, if applicable

Amount in (a)(3) dollars, if applicable

\$0.00

\$0.00

\$0.00

Explanatory Notes

Construction, Renovation, and Real Property Projects.

Include in explanatory notes, title(s) of construction, renovation, and real property projects.

The Consolidated Appropriations Act, 2022 (P.L. 117-103), signed into law by President Biden on March 15, 2022, expanded the allowable uses of funds for IHEs that received funds under the HEERF (a)(2) programs (ALN 84.425J; T84.425K; 84.425L; 84.425M). Specifically, IHEs that received HEERF (a)(2) grant funds now may expend them on the acquisition of real property, renovations, or construction related to preventing, preparing for, and responding to the coronavirus. Before commencing any renovations, construction, or real property projects supported by HEERF (a)(2) grant funds, grantees must receive approval for the project from the Department.

Amount in (a)(2) dollars, if applicable \$0.00

Purchasing, leasing, or renting additional instructional equipment and supplies (such as laboratory equipment or computers) to reduce the number of students sharing equipment or supplies during a single class period and to provide time for disinfection between uses.

Amount in (a)(1) institutional dollars

Amount in (a)(2) dollars, if applicable \$867,457.82

Amount in (a)(3) dollars, if applicable

\$649,394.84

Explanatory Notes Purchasing faculty and staff training in online instruction; or paying additional funds to staff who are providing training in addition to their regular job responsibilities. Amount in (a)(1) institutional dollars Amount in (a)(2) dollars, if applicable Amount in (a)(3) dollars, if applicable \$2,927.00 \$0.00 **Explanatory Notes** Purchasing, leasing, or renting additional equipment or software to enable distance learning, or upgrading campus wi-fi access or extending open networks to parking lots or public spaces, etc. Amount in (a)(1) institutional dollars Amount in (a)(2) dollars, if applicable Amount in (a)(3) dollars, if applicable \$ 205,779.00 \$ 1,047,651.65 **Explanatory Notes**

Implementing evidence-based practices to monitor and suppress coronavirus in accordance with public health guidelines.

Include campus safety and operations activities here. To the extent that campus safety and operations were not evidence-based, describe those activities in the explanatory notes field.

Amount in (a)(1) institutional dollars

Amount in (a)(2) dollars, if applicable

Amount in (a)(3) dollars, if applicable

\$7,919.98

\$22,332.00

Explanatory Notes

Conducting direct outreach to financial aid applicants about the opportunity to receive a financial aid adjustment due to the recent unemployment of a family member or independent student, or other circumstances, described in section 479A of the Higher Education Act of 1965.

Amount in (a)(1) institutional dollars \$ 0.00

Amount in (a)(2) dollars, if applicable

Amount in (a)(3) dollars, if applicable

\$0.00

Explanatory Notes

Replacing lost revenue from all sources.

Please see the Department's HEERF Lost Revenue FAQs (March 19, 2021) for more information regarding what may be appropriately included in an estimate of lost revenue.

Amount in (a)(1) institutional dollars \$ 0.00

Amount in (a)(2) dollars, if applicable \$1,168,472.00

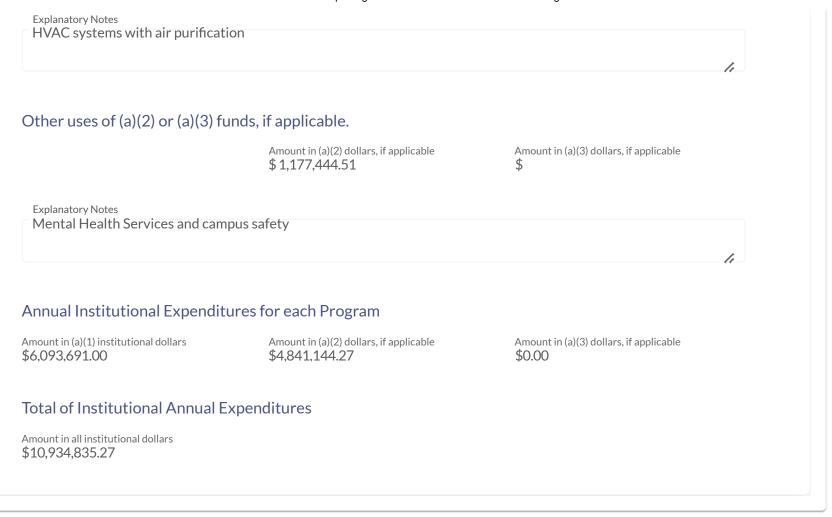
Amount in (a)(3) dollars, if applicable

Explanatory Notes

Dorm and meal revenue losses and tuition lost revenue.

Other Uses of (a)(1) Institutional Portion funds.

Amount in (a)(1) institutional dollars \$5,166,765.18



Lost Revenue

b) Estimate how much of the lost revenue reported above came from revenue lost from each of the following sources:

These categories are the categories described in Question 3 of the HEERF Lost Revenue FAQs (March 19, 2021, available at https://www2.ed.gov/about/offices/list/ope/heerflostrevenuefaqs.pdf).

Academic Resources

Estimated Amount \$ 0.00

Unpaid student accounts receivable or other student account debts (including tuition, fees, and institutional charges)

Estimated Amount \$ 0.00

Room and board

Estimated Amount \$ 0.00

Enrollment declines, including reduced tuition, fees, and institutional charges

Estimated Amount \$ 1,168,472.00

Supported research

Estimated Amount \$ 0.00

Summer terms and camps

Estimated Amount \$ 0.00

Auxiliary services sources

Estimated Amount \$ 0.00

Cancelled ancillary events

Estimated Amount \$ 0.00

Disruption of food service

Estimated Amount \$ 0.00

Dormitory services

Estimated Amount \$ 0.00

Childcare services

Estimated Amount \$ 0.00

Use of facilities or venues, including external events such as weddings, receptions, or conferences (other than facilities associated with sectarian

instruction or religious

worship)

Estimated Amount \$ 0.00

Bookstore revenue

Estimated Amount \$ 0.00

Parking revenue

Lease revenue

Royalties

Other operating revenue

/I		ESF - ESF Reporting - HEEK - 630976767 - Year Tillee - Page 19 - Review					
Estimated Amour \$ 0.00	t	\$ 0.00	Estimated Amount \$ 0.00	Estimated Amount \$ 0.00			
Total (a)(1) funds	ost revenue	Total (a)(2) lost revenue funds	Total (a)(3) lost revenue funds	TOTAL LOST REVENUE HEERF			
\$ 0.00		\$ 1,168,472.00	\$	\$1,168,472.00			
				Estimated amounts need to sum to amounts reported in 9a			
Briefly de	escribe the "oth	er operating revenue" report	red above:				
Brief des	cription						



	Number of degree/certificate seeking students	Number of degree/certificate seeking students who completed a program at your institution during the reporting period	Number of degree/certificate seeking students who did not complete during the reporting period but were still enrolled at your institution (i.e., last enrollment record at the end of the reporting period is not a withdraw record)	Number of degree/certificate seeking students who did not complete and withdrew from your institution (i.e., no completion record during the reporting period and the last enrollment record at the end of the reporting period is a withdraw record)
Academic level UNDERGRADUATE STUDENTS For students in both undergraduate and graduate categories, classify as a graduate student	Number	Number	Number	Number
	6,460	933	2,951	2,576
Academic level GRADUATE STUDENTS For students in both undergraduate and graduate categories, classify as a graduate student	Number	Number	Number	Number
	0	0	O	O
Pell grant status (undergraduates only) PELL GRANT RECIPIENTS	Number	Number	Number	Number
	3,145	532	1,511	1,102

Designate the student as a Pell grant recipient if the student was a Pell grant recipient at any time within the applicable reporting period				
Pell grant status (undergraduates only) NON-PELL GRANT RECIPIENTS Designate the student as a Pell grant recipient if the student was a Pell grant recipient at any time within the applicable reporting period	Number	Number	Number	Number
	3,315	401	1,440	1,474
Enrollment intensity PART-TIME For students who had multiple enrollment intensities, classify as full- time	Number	Number	Number	Number
	3,621	599	1,293	1,729
Enrollment intensity FULL-TIME For students who had multiple enrollment intensities, classify as full- time	Number	Number	Number	Number
	2,839	334	1,658	847

Enrollment - Race

 \wedge

10) Provide the unduplicated count of students who were enrolled at least once as a degree/certificate seeking student within the reporting period and their enrollment status at the end reporting period. The three statuses (completed, withdrawn, and still enrolled) need to add up to the total number of students enrolled.

Enrollment status for all degree/certificate-seeking students for the current reporting period

a) Complete the following table for the applicable reporting period

	Number of degree/certificate seeking students	Number of degree/certificate seeking students who completed a program at your institution during the reporting period	Number of degree/certificate seeking students who did not complete during the reporting period but were still enrolled at your institution (i.e., last enrollment record at the end of the reporting period is not a withdraw record)	Number of degree/certificate seeking students who did not complete and withdrew from your institution (i.e., no completion record during the reporting period and the last enrollment record at the end of the reporting period is a withdraw record)
Race/ethnicity (IPEDS categories) AMERICAN INDIAN OR ALASKA NATIVE	Number	Number	Number	Number
	19	2	6	11
Race/ethnicity (IPEDS categories) ASIAN	Number	Number	Number	Number
	60	6	30	24

Race/ethnicity (IPEDS categories) BLACK OR AFRICAN AMERICAN	Number	Number	Number	Number
	1,190	164	475	551
Race/ethnicity (IPEDS categories) HISPANIC/LATINO	Number	Number	Number	Number
	410	58	206	146
Race/ethnicity (IPEDS categories) NATIVE HAWAIIAN OR OTHER PACIFIC ISLANDER	Number	Number	Number	Number
	7	1	3	3
Race/ethnicity (IPEDS categories) WHITE	Number	Number	Number	Number
	4,452	659	2,064	1,729
Race/ethnicity (IPEDS categories) TWO OR MORE RACES	Number	Number	Number	Number
	231	22	119	90
Race/ethnicity (IPEDS categories) RACE/ETHNICITY UNKNOWN	Number	Number	Number	Number
	17	5	6	6
Race/ethnicity (IPEDS categories) NONRESIDENT ALIEN	Number	Number	Number	Number
	74	16	40	18

Enrollment - Gender/Age

10) Provide the unduplicated count of students who were enrolled at least once as a degree/certificate seeking student within the reporting period and their enrollment status at the end reporting period. The three statuses (completed, withdrawn, and still enrolled) need to add up to the total number of students enrolled.

Enrollment status for all degree/certificate-seeking students for the current reporting period

a) Complete the following table for the applicable reporting period

Number of degree/certificate seeking students who completed a program at your institution during the reporting period

Number of
degree/certificate
seeking students
who did not
complete during
the reporting
period but were
still enrolled at
your institution
(i.e., last
enrollment
record at the end
of the reporting
period is not a
withdraw record)

Number of degree/certificate seeking students who did not complete and withdrew from your institution (i.e., no completion record during the reporting period and the last enrollment record at the end of the reporting period is a withdraw record)

WOMEN

Gender (IPEDS categories)

 \wedge

Lot reporting Filler cooperation real filled rage to freedom				
	Number 3,882	Number 525	Number 1,783	Number 1,574
Gender (IPEDS categories) MEN	Number	Number	Number	Number
	2,578	408	1,166	1,004
Age (IPEDS categories) AGES 25 AND OLDER	Number	Number	Number	Number
	2,193	510	795	888
Age (IPEDS categories) AGES 24 AND YOUNGER	Number	Number	Number	Number
	4,267	419	2,154	1,694
Age (IPEDS categories) AGE NOT AVAILABLE IN ADMINISTRATIVE RECORDS (E.G., IPEDS, FAFSA, ETC.)	Number	Number	Number	Number
	O	O	O	O

FTE Positions

Provide the number of full-time equivalent (FTE) positions as of the listed reporting dates by IPEDS categories. (The number of FTE positions includes all staff regardless of whether the position is funded by Federal, State, local, or other funds—including instructional and non-instructional staff and contractors—and equals the sum of the number of full-time positions plus the full-time equivalent of the number of part-time positions).

Instructional Staff

An occupational category that is comprised of staff who are either: 1) Primarily Instruction or 2) Instruction combined with research and/or public service. The intent of the Instructional Staff category is to include all individuals whose primary occupation includes instruction at the institution.

Full-time equivalent (FTE) positions as of November 1, 2022

162.67

Non-Instructional Staff

Full-time equivalent (FTE) positions as of November 1, 2022

246.33

Accreditor Approval



a) Did your institution receive temporary approval from your primary accreditor to offer distance education?



b) Did your institution receive permanent approval from your primary accreditor to offer distance education?



c) Provide the name of your institution's primary accreditor that provided temporary and/or permanent approval

Southern Association of Colleges and Schools - Commission on Colleges

d) Are you accredited by an agency that does not have distance education within its scope of recognition and

Yes No

therefore relied on COVID-19 flexibilities to offer distance education?

Website Policies | API Documentation | Glossary | About the Data | Grantee Help | Data Download

ED.gov